
Worksheets to print out from sofatutor.com

# Make a Number Line to Add — Let's Practice!



1	Complete the number line.
2	Show the steps of using a number line to solve a problem.
3	Show how to add using the number line.
4	Use the number line to add the numbers and find the answer.
5	Use the number line to solve the equation.
6	Create your own number lines to solve.
+	with many hints, answer keys, and solution approaches for all tasks

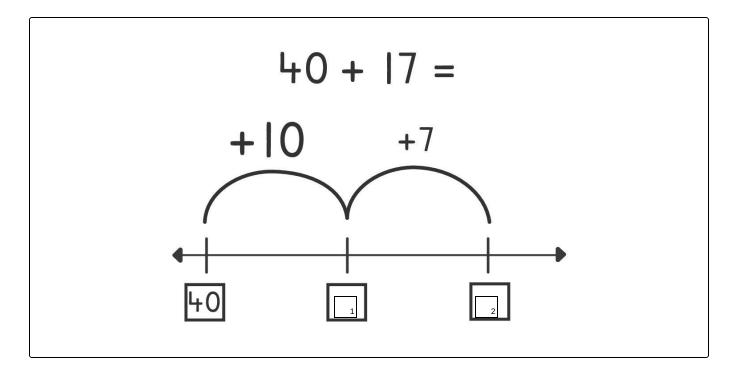


The complete package, **including all tasks**, **hints**, **solutions**, **and solution approaches**, is available to all subscribers of sofatutor.com

## Complete the number line.

Place the correct numbers to finish adding with a number line.

57 47 50



### Our hints for the tasks



## Complete the number line.

#### 1. Hint

Remember, to add the second addend, count forward by small amounts.

#### 2. Hint

Add each number (10 and 7) to fully add 17. Use the number line to guide you.

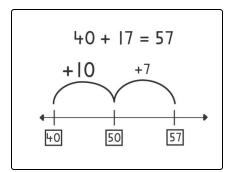


### Solutions and solution approaches for the tasks



## Complete the number line.

**Answer key:** 1: 50 // 2: 57



The number line starts with the larger addend (40) on the left. Next, we count forward by small amounts of the second addend: 40 + 10 = 50, 50 + 7 = 57.

The answer to 40 + 17 = 57

