
Worksheets to print out from sofatutor.com

Comparing Data in a Bar Graph



1	Which was the most popular fruit?
2	Can you highlight the bar graph?
3	What has the weather been like?
4	Can you sort the data?
5	Which charts represent the same data?
+	with many hints, answer keys, and solution approaches for all tasks

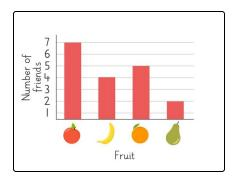


The complete package, **including all tasks**, **hints**, **solutions**, **and solution approaches**, is available to all subscribers of sofatutor.com




Which was the most popular fruit?


Select the fruit that was chosen the most.



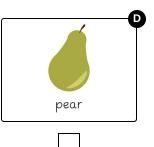
Nari and Gus have been asking their friends what their favorite fruits are.

Can you select the **most popular** fruit below.









Our hints for the tasks



Which was the most popular fruit?

1. Hint

Most popular means the option that was chosen the **most** times.

2. Hint

Which bar is the tallest? This is the most popular choice.

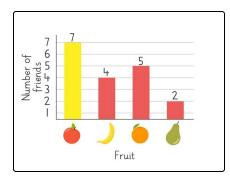


Solutions and solution approaches for the tasks



Which was the most popular fruit?

Answer key: A



Apple was the most popular choice.

7 friends chose apple as their favorite fruit compared to 4 for banana, 5 for orange and 2 for pear. This means that **more** friends chose apple making it the most popular choice.