
Worksheets to print out from sofatutor.com

Subtraction Word Problems up to Twenty




1	Describe the steps for subtracting with word problems.
2	Illustrate a subtraction number sentence.
3	Identify a number sentence from a word problem.
4	Calculate the difference of a subtraction number sentence.
5	Match the number sentence to the difference.
+	with many hints, answer keys, and solution approaches for all tasks



The complete package, **including all tasks**, **hints**, **solutions**, **and solution approaches**, is available to all subscribers of sofatutor.com

Describe the steps for subtracting with word problems.

Arrange the steps for subtracting in the correct order.



Mr. Squeaks is explaining to Imani the steps for subtracting numbers while watching the dinosaurs. Can you help him tell Imani the correct order?

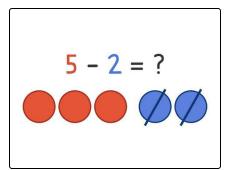
Cross off circles to subtract, or take away.	Ā
Count how many circles are left. This is the difference.	В
Write a number sentence.	
Draw circles to show the starting number.	
CORRECT ORDER	

Our hints for the tasks



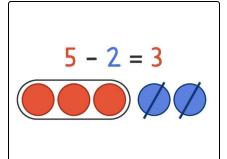
Describe the steps for subtracting with word problems.

1. Hint



When you subtract, you are taking away from a group.

2. Hint



Once you cross off the circles you are subtracting, the remaining circles are your difference, or in other words, the answer.

Solutions and solution approaches for the tasks



Describe the steps for subtracting with word problems.

Answer key: C, D, A, B

Subtract

take away from a group The steps for subtracting with word problems are:

- 1. Write a number sentence.
- 2. Draw circles to show the starting number.
- 3. Cross off circles to subtract, or take away.
- 4. Count how many circles are left. This is the difference.

