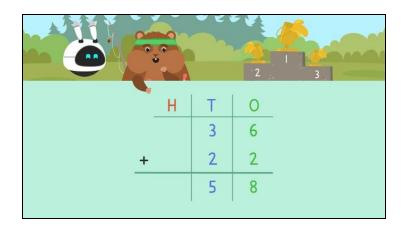
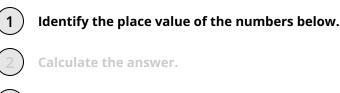
Worksheets to print out from sofatutor.com

# Adding 2 Digit Numbers Using Standard Algorithm





Place the digits onto the grid.

Calculate the answers to the equations.

Match the question to the correct answer.



Calculate the answers to the equations.

with many hints, answer keys, and solution approaches for all tasks

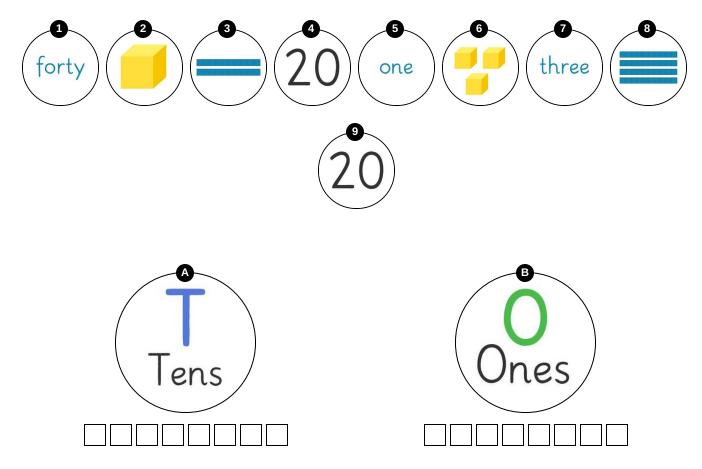
The complete package, including all tasks, hints, solutions, and solution approaches, is available to all subscribers of sofatutor.com



from 6

# Identify the place value of the numbers below.

Select the correct value of each number.





### Our hints for the tasks



## Identify the place value of the numbers below.

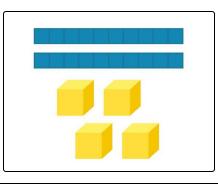
#### 1. Hint

If the number has two digits and ends in a zero, it is a ten.

#### 2. Hint

If it is a single digit, it is a **one**.

#### 3. Hint



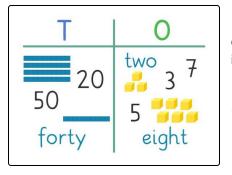


### Solutions and solution approaches for the tasks

from 6

### Identify the place value of the numbers below.

**Answer key:** A: 1, 3, 4, 8, 9 // B: 2, 5, 6, 7



In this example, you can see how all the **one** numbers are in the **O** column. We have a mixture of words, numerals and Base 10 images.

In the **tens** column we have a mixture of words, numerals and base 10 images. They all show values of **ten** 

